1. Woods

Man-Made Woods



*Easily machined and painted

Often veneered or painted to improve

together with urea formaldehyde (glue ·Usually veneered with an attractive

tKitchen and hedroom furniture *Shelving and general DIY Work

Boat building and exterior work

<u>Uses</u>
•Furniture and interior panelling



Hardboard

Chipboard

A very strong board, constructed of layers of veneer or piles, which are glue together with the grains at 90° to each

Interior and exterior grades available

Description *A very cheap particle board *Can have a laminated plastic

Hard Woods

Oak

Description

Open grained

·Very hard, but quite easy to work



Mahogany

Description

•Reddish-brown in colour *Easy to work with

Uses Indoor furniture •Shop fittings

•Tool handles



Beech

·A straight- grained hardwood with

a fine texture ·Light in colour

•Very hard but easy to work with •Can be steam ben

Description Open grained

·Easy to work with

 Pale cream colour, often stained black
 Can be laminated (i.e. sliced into veneers which are glued together)

Uses Sports equipm •Furniture

Ladders

Soft Wood

Pine

Ash

Description

lines and a fine, even texture

•Medium in weight

 Stiff and stable Inexpensive

Uses

•Readily available for DIY work •Mainly used for constructional

work and simple joinery

paracteristic of a material that does not break or shatter when receiving a blow or under a sudden shock.

3. Material Properties

The ability of a material to stand up to forces being applied without it bending, breaking, shattering or

The ability of a material to absorb force and flex in different directions, returning to its original position

ne ability of a material to change shape (deform) usually by stretching along its length.

The ability of a material to be reshaped in all directions without cracking

The ability of a material to resist scratching, wear and tear and indentation

2. Plastics

Acrylic

Polypropylene

High Impact

Polystyrene (HIPS)



- Hard wearing
- Will not shatter
- Can be coloured Bathtubs, School Projects, Display signs



·High Impact strength

•Softens at 150°C ·Can be Flexed many times without breaking

·School chairs, Crates

*Light but strong

·Widely available in sheets ·Used for casings of electronic products

Polythene (LDPE)

Polythene

(HDPE)

Urea

formaldehyde

Strength

deforming in any way.



bowls

·Buckets

- Weaker and softer than HPDE.
- Lightweight
- Carrier Bags +
- Squeezy Bottles

Used for pipes and

·Colourless plastic

·Can be coloured

handles, Electrical

*Door and cupboard

Brass Stiff strong plastic



4. Composites

3. Metals

Properties:
•Light Weight

Rust resistant

·Heavy Dark grey in colour

exposed

·Heavy

/ rust.

Aluminium

Mild

Steel

Stainless

Steel

Cast Iron

Copper

·Light grey in colour

Can be polished to a

mirror like appearance

·Rusts very quickly if

·Shiny appearance ·Very resistant to wear

Properties:
•Re melted pig iron with some

quantities of other metals ·Strong in compression.

Properties:
•Reddish brown metal.

and electricity

*Excellent conductor of hea

Carbon Fibre

Expensive in comparison to other materials.

Very good strength to weight ratio.

Used in the manufacture of high end sports cars and sports equipment.

GRP Fibreglass

GRP is composed of strands of glass which

are woven to form a flexible fabric. The fabric is normally placed

in a mould and polyester resin is added.

Glass reinforced plastic is lightweight and has good thermal insulation properties. It has a high strength to weight ratio





Knowledge Organiser AQA Design & Technology 8552

1: Joining Methods

Wood joints can be either permanent of temporary depending on the type and if glue is used.

Permanent:	Temporary:	
When we do not want	When we will, or might	
to take the pieces apart	need to take pieces	
again	apart again	
Glues, welding, rivets	Screws, bolts, nails	

1.1Wood joints



Lap Joint

Mortise + Tennon Joint



Dovetail Joint



Finger Joint



Dowel Joint

2. Scales of Production

One off: when you make a unique item

<u>Batch</u>: when you make a few/set amount

Mass: when you make thousands Continuous: open

ended production

3. Adhesives

<u>P.V.A.</u> – Poly Vinyl Acetate – best for joining 2 pieces of wood together

Epoxy — a thermosetting resin that can be used to bond most types of material **Contact Adhesive** — a glue type that creates a tacky bond on both surfaces to be joined. It can be used with most materials.

4: Materials

<u>4.1 Woods:</u>		
Hardwoods: Softwoods:		
Beech	Scots Pine	
Oak	Cedar	
Ash	Spruce	

4.2 Engineered Boards

Engineered boards are manmade materials usually made by mixing wood chips and glues to make wooden sheets.

Examples:

Medium Density Fibreboard (MDF) Chipboard, Plywood and Hardboard

Plastics are made of polymers, and are mostly refined from oil. There are 2 main categories: Thermoplastics Thermosetting plastics Acrylic Urea Formaldehyde Polypropylene (PP) Melamine Formaldehyde High Impact Epoxy Resin Polystyrene (HIPS)

Metals are hard and usually shiny, containing one or more elements dug and refined from the ground Ferrous metals are any metal that contains iron and will rust Alloys are metals made from a mix of 2 metals — brass is made of copper and zinc.

Composite materials are a mix of 2 different types of material to get the best qualities from each – eg: GRP (Glass Reinforced Plastic)



6: Surface Finishes

Finishing is usually one of the last stages of making a project. It will usually involve sanding and applying a surface coating to protect your material and improve its visual appearance.

Some examples:

Paint, Stain, Varnish, Oil, Danish Oil, Wax, Polish & Dip Coating.

7: KEY WORD FOCUS

You should be able to explain the meaning of each of these words by the end of this rotation.

CAD	Computer Aided Design	
CAM	Computer Aided Manufacture	
CNC	Computer Numerical Control	

1. Paper

Туре	Description and uses
Layout paper	 lightweight, thin white paper used for initial ideas takes colour media well low cost
Tracing paper	thin, translucent papermaking copies of drawingshigh cost
Cartridge paper	 good quality white paper available in different weights general purpose work can be used to make simple models medium cost
Bleedproof paper	 smooth, hard paper used with water-based and spirit-based felt-tip pens medium cost
Grid paper	 printed square and isometric grids in different sizes a guide for quick sketches and working drawings low cost

2. Selection of materials or components

When selecting materials and components considering the factors listed below:

- Functionality: application of use, ease of working
- Aesthetics: surface finish, texture and colour.
- Environmental factors: recyclable or reused materials, product mileage.
- Availability: ease of sourcing and purchase.
- Cost: bulk buying.
- Social factors: social responsibility.
- Cultural factors: sensitive to cultural influences.
- Ethical factors: purchased from ethical sources such as FSC.

What is the FSC? http://www.fsc-uk.org/en-uk/about-fsc/what-is-fsc/fsc-principles

3. Boards

Туре	Description and uses	
Corrugated card	 strong and lightweight used for packaging protection and point of sale stands available in different thicknesses 	
Duplex board	 large foam-based board different finishes available including metallic and hologrammatic used for food packaging, e.g. take-away pizza boxes 	
Foil lined board	 quality cardboard with a aluminium foil lining ideal for ready made meals or take away meal cartons The foil retains the heat and helps keep the food warm 	
Foam core board	 very light, very stiff and very flat. It has a white, rigid polystyrene foam centre, with smooth white paper laminated onto both faces. It is easy to cut with a knife, a mount cutter or on a wall cutter great for modelling 	
Ink jet card	 Has been treated so that it will give a high quality finish with inkjet ink available in matt and gloss 	
Solid white board	 top quality cardboard made from quality bleached wood pulp. used for hard backed books and more expensive items excellent print finish 	

5. Properties of paper and boards.

Туре	Weight or thickness	Uses	Relative cost (10= high)
Newsprint	50gsm	Newspapers	1
Layout Paper	60gsm	Sketches and tracing	3
Tracing Paper	70 gsm	Tracing	4
Sugar Paper	90gsm	Cheap mounting work	2
Inkjet/Photo paper	150- 230gsm	Photos/Pres entations	9
Board (Card)	230-750 microns	Model- making	5
Mount Board	230-1000 microns	Model- making, High picture quality mounting	9
Corrugated Card	3000-5000 microns	Packaging protection	5

4. Paper and Boards- Stock sizes and weights

Paper and board is available in sizes from A0 (biggest) to A7 (smallest).

The most common size is A4.

Each size is half the one before,

eg A4 is half the

size of A3.

They are also

sold by weight:

GSM -

grams per square

metre.

Card thickness or calliper is traditionally measured in Microns. 1000 Microns = 1mm, so the higher the value, the thicker the card or paper.

7: KEY WORD FOCUS

You should be able to explain the meaning of each of these words by the end of this rotation.

GSM	Grams per Square Metre	
Microns	Thickness of paper or card.	
	1000microns =1mm thickness	

1. Fabrics

Natural Fabrics

Cotton	Soft, good absorbency, prints well, machine washable, strong breathable	Origins from the Cotton Plant.	Uses: Jeans, towels, Shirts, dresses, underwear
Wool	High UV protection, flameproof, breathable, durable insulating	Origins from Sheep.	Uses: Jumpers, Coat, blankets
Silk	Smooth, Soft, Strong	Origins from the silk worm.	Uses: Wedding dresses, lingerie.
Linen	Strong, cool in hot weather	Origins from the flax plant	Uses: Trousers, tops.
Leather/Suede	Strong, hardwearing, durable.	Origins from the skin of animals, mainly cows.	Uses: Jackets, Trousers, Shoes.

Synthetic fabrics

Polyester	Durable, wrinkle resistant, stain resistant	Uses: Shirts, jackets. Also used in safety belts, conveyor belts and tyre reinforcement.
Polyamide (Nylon)	Durable, high abrasion resistance	Uses: Sportswear, carpets.
Elastane (Lycra)	Stretchy, durable, high stain resistance	Uses: Sportswear, Swimwear, tights.
Viscose	Soft, comfortable, absorbent, easily dyed.	Uses: Dresses, linings, shorts, shirts, coats, jackets and outerwear.
Acrylic	Absorbent, retains shape after washing, easily dyed, resistance to sunlight.	Uses: Jumpers, tracksuits, linings in boots.

1. Fabrics

Blended and mixed Fabrics

These fabrics take on the positive characteristics of their combinations

, ,	asy care and crease esistant	Uses: School shirts.
-----	---------------------------------	-------------------------

2. Fabric Construction

Woven

Plain Weave	Extremely strong and hard wearing	
Twill Weave	Extremely high strength and abrasion resistant.	

Knitted

Knitted fabrics	Stretchy, soft and comfortable.	28.8.70000
-----------------	---------------------------------	------------

Non-Woven

Bonded Fabrics	These are webs of fibres held together by glue or stitches.	
Felted Fabrics	Felt is made by combining pressure, moisture and hear to interlock a mat of wool fibres.	

3. Care Labels



Washing
Labelwill
usually
have a
max.
temp
number
included



Hand Wash only



Do not wring out



Tumble Dry



Iron on low heat. The more dots the higher the setting



Do not bleach

1. Construction Techniques

Open seam	This is used as the main method for constructing textile products. It is normally finished with overlocking to neaten the edges and prevent fraying.	Malayang Solan of Hallett Hallett Cities Verification
French Seam	This seam is used on delicate fabrics that can not be overlocked. It is generally used within lingerie.	Anatomy of a French Seam Right tide of partic Wrong tide of partic Second seam
Machine and Fell Seam	Very strong double stitched seam for heavy fabrics. Commonly used on jeans.	
Overlocking	Used to neaten seams to prevent fraying. Generally hidden on the inside of a product.	
Binding	Used to finish a curved edge on a product, where over-locking is not suitable.	

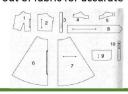




4. Key Terminology

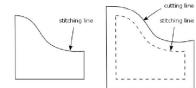
Pattern

This is the term given to a paper template to aid in the cutting out of fabric for accurate construction.



Seam Allowance

This is usually a 1cm 'boarder' around your pattern to allow for construction to be the correct size.



cutting line

Right Side

This is the 'correct' side of the fabric that you wish to see.

Wrong Side

This is the side of the fabric that you do not wish to see.



Pressing

This is the term given when ironing your product; e.g. press your seams open, would refer to when an open seam is sewn and they need to pressed outwards to give a flat finish.

1. CAD - Computer Aided Design

Advantages of CAD	Disadvantages of CAD
Designs can be created,	CAD software is complex to
saved and edited easily,	learn
saving time	
Designs or parts of designs	Software can be very
can be easily copied or	expensive
repeated	
Designs can be worked on	Compatibility issues with
by remote teams	software
simultaneously	
Designs can be rendered to	Security issues - Risk of data
look photo-realistic to	being corrupted or hacked
gather public opinion in a	3 OB 0
range of finishes	D 20
CAD is very accurate	SolidWorks DESIGN
CAD software can process	CAD Seftware
complex stress testing	CAD Software

2. CAM - Computer Aided Manufacturing

The second secon	
Advantages of CAM	Disadvantages of CAM
Quick – Speed of	Training is required to
production can be	operate CAM.
increased.	
Consistency – All parts	High initial outlay for
manufactures are all the	machines.
same.	
Accuracy – Accuracy can be	Production stoppage – If the
greatly improved using	machines break down, the
CAM.	production would stop.
Less Mistakes – There is no	Social issues . Areas can
human error unless pre	decline as human jobs are
programmed.	taken.
Cost Savings – Workforce	
can be reduced.	



Laser Cutter



Robots







3: Production Techniques

3.1 Flexible Manufacturing Systems (FMS): involves an assembly of automated machines

commonly used on short-run batch production lines where the products frequently change.

- 3.2 Lean Manufacturing: It aims to manufacture products just before they are required to eliminate areas of waste including:
- Overproduction
- Waiting
- **Transportation**
- Inappropriate processing
- Excessive inventory
- **Unnecessary** motion
- **Defects**
- **3.3 Just In Time (JIT)**: Items are created as they are demanded. No surplus stock of raw material, component or finished parts are kept.

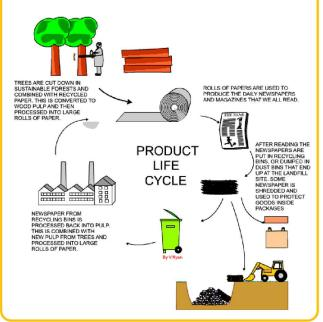
Advantages of JIT	Disadvantages of JIT
No warehousing costs	Reliant on a high quality supply chain
Ordered secured before outlay on parts is required	Stock is not available immediately off-the-shelf
Stock does not become obsolete, damaged or deteriorated	Fewer benefits from bulk purchasing

4. Scales of Production

One off: when you make a unique item Batch: when you make a few/set amount Mass: when you make thousands Continuous: open ended production

5: Informing Design Decisions

- 5.1 Planned obsolescence Planned obsolescence is when a product is deliberately designed to have a specific life span. This is usually a shortened life span.
- **5.2 Design for maintenance Products are often** designed to be thrown away when they fail... This can be achieved by designing products that can be repaired and maintained.
- **5.3 Disposability** Some products are designed to be disposable.
- 5.4 Product Lifecycle -



7: KEY WORD FOCUS

You should be able to explain the meaning of each of these words by the end of this rotation.

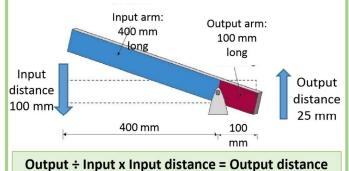
CNC	Computer Numerical Control
EPOS	Electronic Point Of Sale (Barcodes)

1: Mechanical Devices - Motion

There are four types of motion:

Linear Motion is movement in one direction along a straight line.		
Oscillating Motion This motion is similar to reciprocating motion, but the constant movement is from side to side along a curved path.	(
Rotary Motion Examples of circular motion include a ball tied to a rope and being swung round in a circle	C	
Reciprocating Motion, this is repetitive up-and-down or back-and- forth linear motion		

4: How to work out a levers distance of travel



 $100 \div 400 \times 100 = 25 \text{ mm}$

2: Mechanical Devices - Levers

There are three classes of levers.

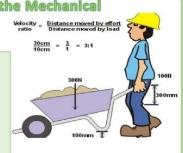
Class One A class one lever has its input on one side of the fulcrum and its output on the other.	Input Output	
Class Two A class two lever has its input at one end of the lever, its output in the middle and fulcrum at the other end.	Output Indut	6
Class Three A class three lever has its output at one end of the lever, its fulcrum at the other with its input in the middle.	Input Output	

5: How to work out the Mechanical Advantage Velocity and Distance moved by Objective Objective of the Control o

Or use the following formula:

 $MA = \underline{Load} = \underline{300N} = \underline{3}$ Effort 100N 1

This is written as 3:1 or just MA of 3



3: Mechanical Devices - Linkages

3: Mecha	anical Devices – Linkages	
Reverse motion linkage	The reverse motion linkage changes the direction of the input motion so that the output travels in the opposite direction. If the input is pulled the output pushes and vice versa. It uses a central bar held in position with a fixed pivot (fulcrum) that forces the change in direction and two moving pivots which are connected to the input and output bars.	Moving Pives Fixed Pives Moving Pives
Parallel motion or push/ pull linkage	The push/pull linkage maintains the direction of the input motion so that the output travels in the same direction. If the input is pulled the output is pulled and so on. It uses three linking bars, four moving pivots and two fixed pivots.	Moving Pivot Fixed Pivot
Bell crank linkage	The bell crank linkage changes the direction of the input motion through 90 degrees. It can be used to change horizontal motion into vertical motion or vice versa. It uses a fixed pivot and two moving pivots.	Moving Pivot Fixed Pivot Moving Pivot
Crank and slider	The crank and slider linkage changes rotary motion into reciprocating motion or vice versa. It uses a crank which is held with a fixed pivot. A connecting rod uses two moving pivots to push and pull a slider along a set path.	
Treadle linkage	The treadle linkage changes rotary motion into oscillating motion or vice versa. It uses a crank which is held with a fixed pivot. A connecting rod uses two moving pivots and a further fixed pivot to create a windscreen wiper motion.	

1: Forces and Stresses

Force Description force/stress. A fair test for each force/stress. object can be adapted to resist Tension Forces pulling in opposite directions. Forces that are trying to crush or shorten. Flexing force Apply the same weight to each material and suspended in the same manner. Insert materials into a vice/clamp and apply the same amount of twists to the handle. Flexing force Apply the same weight to the material. Steel beams have an inprofile to resist. Steel beams have an inprof	1: Forces a	nd Stresses	5		
Tension Forces pulling in opposite directions. Forces that are trying to crush or shorten. Bending Flexing force Torsion Twisting force. Apply the same weight to each material and suspended in the same manner. Insert materials into a vice/clamp and apply the same amount of twists to the handle. Apply the same weight to the material. Shear Apply the same weight to the material. Apply the same weight to the material. Steel beams have an I profile to resist bending. The diagonals on a tower crane help the structure against torsion. Bolts are hardened when an object is subjected to works in opposite works in opposite shanks to help stop	Force	Description	A fair test for each How a material /		Examples
Tension Forces pulling in opposite directions. Forces that are trying to crush or shorten. Bending Flexing force Torsion Twisting force. Apply the same weight to each material and suspended in the same manner. Insert materials into a vice/clamp and apply the same amount of twists to the handle. Apply the same weight to the handle. Apply the same weight to the material. Steel beams have an I profile to resist bending. The diagonals on a tower crane help the structure against torsion. Shear A strain produced when an object is subjected to subjected to works in opposite Apply the same weight to the material between a tool that works in opposite shanks to help stop			force/stress.	object can be	
Tension Forces pulling in opposite directions. Forces that are trying to crush or shorten. Flexing force Torsion Torsion Forces that are trying force. Apply the same weight to each material and suspended in the same manner. Insert materials into a vice/clamp and apply the same amount of twists to the handle. Apply the same weight to the handle. Apply the same weight to the material. Steel beams have an I profile to resist bending. The diagonals on a tower crane help the structure against torsion. The diagonals on a tower crane help the structure against torsion. Bolts are hardened when an object is subjected to works in opposite Apply the same weight to each material and turn in opposite directions at the same angle. Bolts are hardened shanks to help stop				adapted to	
Tension Forces pulling in opposite directions. Insert materials into a vice/clamp and apply the same amount of twists to the material. Flexing force Torsion Twisting force. Apply the same weight to hold the materials and turn in opposite directions at the same angle. A strain produced when an object is subjected to Forces that are trying to crush or shorten. Insert materials into a vice/clamp and apply the same amount of twists to the handle. Composite panels can have stell bars inserted to reinforce. Composite panels can have a honeycomb structure sandwiched in the middle to resist. Steel beams have an I profile to resist bending. The diagonals on a tower crane help the structure against torsion. Bolts are hardened and have unthreaded shanks to help stop				resist	
Forces that are trying to crush or shorten. Bending Flexing force Apply the same weight to the material. Luse clamps & stands to hold the materials and turn in opposite directions at the same angle. A strain produced When an object is subjected to Apply the same weight to the material between a tool that subjected to Name amount of twists to thave a honeycomb structure sandwiched in the middle to resist. Steel beams have an I profile to resist bending. The diagonals on a tower crane help the structure against torsion. Bolts are hardened and have unthreaded shanks to help stop	Tension	opposite	each material and suspended in the same	Concrete can have steel bars inserted to	#
Torsion Twisting force Apply the same weight to the material. Description Twisting force Use clamps & stands to hold the materials and turn in opposite directions at the same angle. The diagonals on a tower crane help the structure against torsion. Shear A strain produced when an object is subjected to Place the material between a tool that works in opposite Shanks to help stop The diagonals on a tower crane help the structure against torsion. Shear Bolts are hardened and have unthreaded shanks to help stop The diagonals on a tower crane help the structure against torsion. Shear Shear A strain produced when an object is subjected to Shanks to help stop The diagonals on a tower crane help the structure against torsion. Shear Shea	Compression	trying to crush or	vice/clamp and apply the same amount of twists to	have a honeycomb structure sandwiched	
Torsion Twisting force. Twisting force. Twisting force. Twisting force. Twisting force. The diagonals on a tower crane help the structure against torsion. Shear A strain produced when an object is subjected to Place the material between a tool that works in opposite Shear A strain produced when an object is subjected to	Bending	Flexing force		profile to resist	-
when an object is subjected to works in opposite shanks to help stop	Torsion	Twisting force.	hold the materials and turn in opposite directions at the same	tower crane help the structure against	
subjected to works in opposite shanks to help stop	Shear	100			-0
		Sample and the sample of the s			
		-			A CONTRACTOR OF THE PARTY OF TH

2. Improving functionality of materials

Process	Description	Result	Example	Visual
				Example
Lamination	Layering of thin	CONTRACTOR CONTRACTOR CONTRACTOR CONTRACTOR CONTRACTOR	Plywood: Laminations at 90 degrees to each other - Rigid	
Lamination	materials make boards stiffer or actually more flexible	Flexi-ply: laminations all the same direction - Bendy		
Bending / Folding	Folding a 90 degree edge on sheet metal / plastic	Makes the panel more rigid	Body panels on cars	
Webbing	Modern polymer fabrics woven together	Extremely strong and durable fabric	Seat belts	
Fabric interfacing	A strengthening material added to the unseen face of a fabric	Adds strength / shape	Shirt collars	

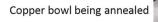
1: The Modification of properties for specific purposes

Process	Material	Purpose
Seasoning	Timber	Removes the moisture content so that the timber will not shrink, warp and twist
Annealing (heating)	Copper	Softens the copper to make it more malleable
Addition of Stabilisers	PVC	Stops plastic become brittle with exposure to the sun



Timber being seasoned in a

kiln

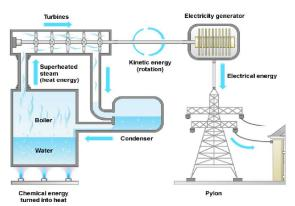




Metal compounds (stabilisers) are added to PVC for UV protection

Energy Types

1. Fossil Fuels – Non-renewable energy

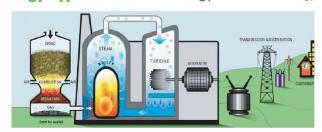


In a thermal power station fuel such as coal, oil or gas is burned in a furnace to produce heat - chemical to heat energy.

- this heat is used to change water into steam in the boiler.
- the steam drives the turbine heat to kinetic energy
- this drives the generator to produce electricity kinetic to electrical energy.

Some experts believe that fossil fuels will run out in our lifetime.

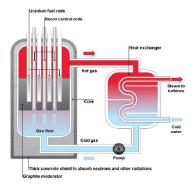
Energy Types 2. Biomass Energy -Renewable Energy



Biomass is an industry term for getting energy by burning wood, and other organic matter. Burning biomass releases carbon emissions, but has been classed as a renewable energy source in the EU and UN legal frameworks, because plant stocks can be replaced with new growth.

Energy Types

3. Nuclear Energy – Renewable energy



The main nuclear fuels are **uranium** and **plutonium**. In a nuclear power station nuclear fuel undergoes a controlled chain reaction in the reactor to produce heat - nuclear to heat energy.

- heat is used to change water into steam in the boiler.
- the steam drives the turbine (heat to kinetic energy)
- this drives the generator to produce electricity - kinetic to electrical energy.

Energy Types

8.Batteries

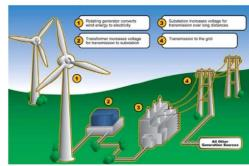
Alkaline batteries are the most common type of domestic batteries, they are disposable but contain chemicals that are bad for the environment.
Fortunately more and more battery recycling banks are

battery recycling banks are appearing now where most of the battery can be reused.

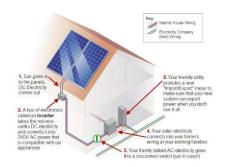
Rechargeable batteries are better for the environment and more economical in the long run (High initial purchase price). Their lifespan decreases with every charge.

Energy Types

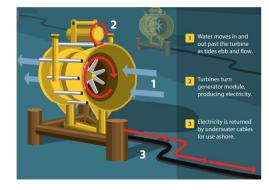
4. Wind Energy – Renewable Energy



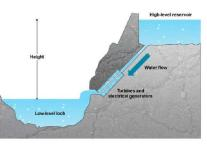
5. Solar Energy – Renewable Energy



6. Tidal Energy – Renewable Energy



7. Hydroelectricity – Renewable Energy



- In a hydroelectric power station water is stored behind a dam in a reservoir. This water has gravitational potential energy.
- The water runs down pipes (potential to kinetic energy) to turn the turbine
- The turbine is connected to a generator to produce electricity (kinetic to electrical energy).

The 6 R's

The 6 Rs are an important checklist. They are used by designers to reduce the environmental impact of products. They can also be used to evaluate the environmental impact of other products. The **hierarchy of sustainability** places the strategies that are best for the planet about those that have a greater negative impact on the environment.



1. Refuse

The first stage in the process is to ask whether the proposed product, part, purchase or even journey is required at all. Asking the question 'Is it really necessary?' can play a major role in reducing the demand on materials. Simply not using something saves 100% of what you have chosen not to use. Example include:

- Using your own carrier bag rather than purchasing a new one.
- Walking or cycling to school instead of being driven.

Not using products such as some pesticides that are known to be harmful to the environment

7. Sustainability

Our planet has to provide all of our basic human needs, such as food, shelter and warmth.

Designers now have a much better understanding of which materials are sustainable and which are not. The general principle is that resources fall into two categories: **Finite resources** – are ones which are in limited supply or cannot be reproduced.

Non-finite resources – are ones which are in abundant supply and are unlikely to be exhausted.

2. Rethink

 Not eating (or using) products that are overfarmed, over-fished or on the endangered list.

Consumers have a growing number of choices to make about where and on what they spend their income. Greener and more sustainable options are not always the cheapest or the best, but making informed decision and rethinking ones spending power can play a huge part in conserving resources.

Deciding on the design of a product, e.g. the materials being used in its production, will directly affect its sustainability.

The types of questions designers need to ask are:

- Are the materials locally sourced?
- Are they sustainably produced?
- Is it essential to use this material, of which there is a finite supply?

By rethinking how the product is likely to be made, the product can often be redesigned in a more responsible way.

3. Reduce

Reduction is often the result of having re-thought a design or action. Materials and energy are saved due to efficient manufacturing practices and the use of clever design, incorporating sustainable materials.

- Modern materials that are lighter and stronger than traditional ones have contributed to the miniaturisation of products, saving material and energy in manufacture and use
- Reducing the complexity or number of parts a product uses and reducing the number of different materials in a product makes recycling easier.
- In factories, schools and hotels, fitting motion sensitive lighting and smart heating systems can significantly reduce energy usage.
- Many large companies employ staff to conduct 'energy walks' to turn off unused appliances and lights and to ensure windows and doors are shut to conserve heat.

8. Recyclable materials

Once all useful and recyclable materials are removed, the majority of the remaining waste is organic matter and can be processed in one of two ways; 'Recover' or 'Rot'. Food waste and garden waste can be processed at a high temperature and turned into compost. The waste can also be buried in landfill sites where the resulting methane gas from the rotting matter is collected and burned and used to generate heat or electricity in the same way.

4. Reuse

Reusing products multiple times for the same purpose is also known as **primary recycling**. Reusing a product in a different way from the one it was designed for is known as **secondary recycling**. The classic glass milk bottle is reused many times before it reaches the end of its useful life, as which point it is recycled. A plastic milk bottle, however, is intended to be used only one, although it can have many different subsequent uses. Donating to and buying from charity shops extends the life of products and in recent years there has been a resurgence of in products having second lives, thanks to websites such as eBay,



Freecycle or Gum tree.



It is also becoming popular for furniture and other household items to be **upcycled** with a coat of paint and some minor repairs or adaptations, extending their useful life by many years.

5. Repair

Being able to repair a product when it is broken or worn is a way of extending its life and delaying the purchase of a new one. Repairing is a positive option over replacement as it means that only some parts of the product are replaced. This creates jobs for skilled people who conduct repairs and stimulates a spare parts market. Unfortunately, repairing products has become harder over years. Growing number of products are not design to be repaired. There are a number of reasons why items may be designed this way, but it is usually because they are cheaper to replace than repair. Some products, especially modern electronic products, are designed to last only a few years as technology dates quickly and older products will be superseded by newer, faster, more efficient models. This is called **planned obsolescence**.

6. Recycle

Tertiary recycling, although a very important stage, is lower down the hierarchy of preferred options because most materials that are recycled this way tend to be of lower quality than the original material. It takes a lot of energy to recycle materials.

This form of recycling requires the reprocessing of the material and in many cases involves chemicals and/or heat to recover the recycled materials. In an ideal world, tertiary recycling would remove all recyclable materials from our household waste so that only biodegradable materials would be left. Only very few parts of the world are set up to cope with this level of processing.

Designer Name	Facts	Logo	Examples
Marcel Breuer	Marcel Lajos Breuer (22 May 1902 – 1 July 1981) was a Hungarian-born modernist, architect, and furniture designer. Breuer extended the sculptural vocabulary he had developed in the carpentry shop at the Bauhaus into a personal architecture	Mancel Andrew	
Sir Alec Issigonis	Sir Alexander Arnold Constantine Issigonis; 18 November 1906 – 2 October 1988) was a British-Greek designer of cars, widely noted for the ground-breaking and influential development of the Mini, launched by the British Motor Corporation (BMC) in 1959.		
William Morris	William Morris (24 March 1834 – 3 October 1896) was an English textile designer, poet, novelist, translator, and socialist activist. Associated with the British Arts and Crafts Movement, he was a major contributor to the revival of traditional British textile arts and methods of production.	MORRES &C	
Mary Quant	Dame Barbara Mary Quant, Mrs Plunket Greene, (born 11 February 1934) is a Welsh fashion designer and British fashion icon She became an instrumental figure in the 1960s London-based Mod and youth fashion movements.	MARY QUANT	
Louis Comfort Tiffany	Louis Comfort Tiffany (February 18, 1848 – January 17, 1933) was an American artist and designer who worked in the decorative arts. He is best known for his work in stained glass.		

Designer Name	Facts	Logo	Examples
Philippe Starck	Philippe Starck (born January 18,. 1949) is a French designer known since the start of his career in the 1980s for his interior, product, industrial and architectural design including furniture	SARCK	
Coco Chanel	Gabrielle Bonheur "Coco" Chanel (19 August 1883 – 10 January 1971) was a French fashion designer and businesswoman. She was the founder and namesake of the Chanel brand.	CHANEL	
Alexander McQueen	Lee Alexander McQueen, CBE (17 March 1969 – 11 February 2010), known professionally as Alexander McQueen, was a British fashion designer and couturier. He is known for having worked as chief designer at Givenchy from 1996 to 2001 and for founding his own Alexander McQueen label.	MC ALEXANDRA NIQUERR	
Vivienne Westwood	Dame Vivienne Isabel Westwood DBE RDI (born 8 April 1941) is a British fashion designer and businesswoman, largely responsible for bringing modern punk and new wave fashions into the mainstream.	Vivienne Westwood	W rwed
Harry Beck	Henry Charles Beck (4 June 1902 – 18 September 1974), known as Harry Beck, was an English technical draughtsman best known for creating the present London Underground Tube map in 1931.	HARRY BECK 1902-1974 Designer of the Lendor Underground map was born here	
Norman Foster	Norman Robert Foster, Baron Foster of Thames Bank, OM, HonFREng (born 1 June 1935) is a British architect whose company, Foster + Partners, maintains an international design practice famous for hightech architecture.	NORMAN FOSTER	

Designer Name	Facts	Logo	Examples
Raymond Templier	RAYMOND TEMPLIER (1891 - 1968) like many of his contemporaries in jewelry, was born to a family with a long tradition as jewelers.	SYDR (3)	
Gerrit Rietveld	Gerrit Thomas Rietveld; 24 June 1888 – 25 June 1964) was a Dutch furniture designer and architect. One of the principal members of the Dutch artistic movement called De Stijl, Rietveld is famous for his Red and Blue Chair.	Heneld	
Charles Rennie Macintosh	Charles Rennie Mackintosh (7 June 1868 – 10 December 1928) was a Scottish architect, designer, water colourist and artist. His artistic approach had much in common with European Symbolism. His work was influential on European design movements such as Art Nouveau and Secessionism.	THE STATE OF THE S	
Aldo Rossi	Aldo Rossi (3 May 1931 – 4 September 1997) was an Italian architect and designer who achieved international recognition in four distinct areas: theory, drawing, architecture and product design. He was the first Italian to receive the Pritzker Prize for architecture.	ALDO ROSSI	
Ettore Sottsass	Ettore Sottsass (14 September 1917 – 31 December 2007) was an Italian architect and designer during the 20th century. His work included furniture, jewellery, glass, lighting, home objects and office machine design, as well as many buildings and interiors.	SO Ettors Sottass Design Radical TI SA SS	

Company Name	Facts	Logo	Examples
Alessi	Alessi is a housewares and kitchen utensil company in Italy, producing everyday items from plastic and metal, created by famous designers.	ALESSI	
Apple	Apple Inc. is an American multinational technology company headquartered in Cupertino, California that designs, develops, and sells consumer electronics, computer software, and online services.		
Braun	Braun GmbH formerly Braun AG, is a German consumer products company based in Kronberg. From 1984 until 2007, Braun was a wholly owned subsidiary of The Gillette Company, which had purchased a controlling interest in the company in 1967.	BRAUN	
Dyson	Dyson Ltd. is a British technology company established by James Dyson in 1987. It designs and manufactures household appliances such as vacuum cleaners, hand dryers, bladeless fans, heaters and hair dryers.	dyson	
GAP	The Gap, Inc. commonly known as Gap Inc. or Gap, (stylized as GAP) is an American worldwide clothing and accessories retailer.	GAP	
Primark	Primark known as Penneys in the Republic of Ireland) is an Irish clothing and accessories company which is a subsidiary of AB Foods, and is headquartered in Dublin.	PRIMARK*	
Under Armour	Under Armour, Inc. is an American company that manufactures footwear, sports and casual apparel.	UNDER ARMOUR.	A TOP OF THE PROPERTY OF THE P
Zara	Zara is a Spanish clothing and accessories retailer based in Arteixo, Galicia. It is the main brand of the Inditex group,3 the world's largest apparel retailer.	ZARA	RAYFOYD P